

#### **Highlights**

#### Radio Technology

- 5 GHz 4x4:4
- 2.4 GHz 4x4:4
- Integrated BLE (Bluetooth Low Energy) Radio for location services

#### Radio Modes - SDR

- 5 GHz / 2.4 GHz Fixed
- 5 GHz / 5 GHz Dual 5 GHz

#### **High Density Environments**

- Delivers exceptional end-user experience even in dense user environments
- Automated client distribution between radios or neighboring access points
- Dynamic mesh backhaul

#### Management and Analytics with ExtremeCloud™ IQ

- Automated deployments
- Simplified network operations
- Advanced reporting and network insights

#### Secure Network Access

- Broad range of authentication modes for all devices from Corporate to IoT
- Integrated enterprise protection mechanisms including WIPS and VPN





# ExtremeWireless<sup>™</sup>AP550

Performance-Optimized Indoor 802.11ac Wave 2 Dual-Radio Dual 5 GHz 4x4:4 MIMO Access Point for High Capacity Environments

AP550 is engineered for high performance in demanding environments, with aggregate data rates up to 3.46Gbps. AP550 features software defined radios that allow IT managers to enable 802.11ac 5 GHz performance on both radios. AP550 extends support to the next-generation Wi-Fi clients, such as smartphones, tablets, and high-performance laptops that have integrated 802.11ac Wave 2 support.

The AP550 benefits from an Al-driven Wi-Fi architecture capable of self-organizing, self-healing, and self-optimizing connectivity in the most challenging environments, helping eliminate single points of failure and data bottlenecks. Underlying the AP550 is a powerful operating system driving a stateful L2-L7 DPI firewall for context-based access security, advanced and customizable QoS for traffic optimization, intelligent meshing algorithms, Private Pre-Shared Key (PPSK) security, and much more. In addition, the integrated BLE radio and a USB interface in the access point opens up a multitude of deployment use-cases in IoT and proximity/location-oriented services.





#### **Built to Suit Your Business Needs**

**Extreme Elements** are the building blocks that allow you to tailor your network to your specific business environment, goals, and objectives. They enable the creation of an Autonomous Network that delivers the positive experiences and business outcomes most important to your organization.

Combining architecture, automation, and artificial intelligence, Extreme Elements enable you to ensure that your uses get what they need — when and where they need it. Providing these superior user experiences is as simple as mixing and matching the right elements.

Learn more at www.extremenetworks.com/extreme-elements/.

(((၇)))

## **Programable Radios**

Software-defined dual 5 GHz radios monitor and automatically adjust Wi-Fi performance to achieve the highest levels of client performance and network optimization in challenging and demanding environments. Further fine tune network health with a granular, customizable QoS engine that adjusts performance based on user, device, and application privileges.



## **Management Analytics**

In conjunction with Extreme's management system, this access point provides a rich set of data displayed via context driven widgets, detailing historical data and real-time analytics. This provides context-specific granularity with perspective views for locations, network, network devices, individual client devices, as well as policy roles. In each context, administrators can adjust dashboards from the widget library.



## **Resilient Access**

Distributed control Wi-Fi architecture delivers self-organizing, self-healing, and self-optimizing connectivity in the most challenging environments, eliminating single points of failure and bottlenecks, delivering bulletproof stability and unbridled performance, and offering unparalleled scale.



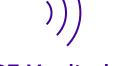
# **Automated Deployments**

Powered by cloud networking, this access point can easily be deployed alongside thousands of others in no time at all. Extreme's management system provides granular templates and auto provisioning to enable centralized enterprise plug-and-play rollouts.



## **Advanced Security**

This access point delivers the highest level of security services, including a fully stateful L2-L7 DPI firewall for context-based access security, Private Pre-Shared Key (PPSK) authentication, on-board RADIUS services, WIPS, VPN tunnelling, and much more.



# **RF Monitoring**

Adaptive RF algorithms provide intelligent selection of the best channels and transmit power for unimpaired network access. Load balancing, band steering and many other attributes of the RF can all be automated. In addition, administrators can view network health through Extreme's management system.

# **Product Specifications**

### **Radio Specifications**

#### 802.11a

- 5.150-5.850 GHz Operating Frequency
- Orthogonal Frequency Division Multiplexing (OFDM) Modulation
- Rates (Mbps): 54, 48, 36, 24, 18, 12, 9, 6 w/ auto fallback

#### 802.11b

- 2.4–2.5 GHz Operating Frequency
- Direct-Sequence Spread-Spectrum (DSSS) Modulation
- Rates (Mbps): 11, 5.5, 2, 1 w/auto fallback

#### 802.11g

- 2.4-2.5 GHz Operating Frequency
- Orthogonal Frequency Division Multiplexing (OFDM) Modulation
- Rates (Mbps): 54, 48, 36, 24, 18, 12, 9, 6 w/ auto fallback

#### 802.11n

- 2.4-2.5 GHz & 5.150-5.850 GHz Operating Frequency
- Rates (Mbps): MCSO-MCS23 (6.5Mbps 300Mbps)
- 4x4 4-Stream Multiple-In, Multiple-Out (MIMO) Radio
- HT20 High-Throughput (HT) Support for 2.4 GHz and 5 GHz
- HT40 High-Throughput (HT) Support for 5 GHz
- A-MPDU and A-MSDU Frame Aggregation

#### 802.11ac

- 5.150–5.850 GHz Operating Frequency
- 802.11ac Modulation (256-QAM)
- Rates (Mbps): MCSO-MCS9 (6.5Mbps 1733Mbps), NSS = 1-4.
- 4x4 4-Stream Multiple-In, Multiple-Out (MIMO) Radio
- VHT20/VHT40/VHT80 support

#### Interfaces

- Two Autosensing 10/100/1000 BASE-T Ethernet ports. PoE (Power over Ethernet 802.3af) capability on both ports for redundancy and high availability
- RJ-45 console port
- Standard USB port

#### **Power Specificatons**

• IEEE 802.3at PoE+ Power required for full 4x4:4 MU-MIMO, dual 5 GHz, USB, BLE and 2 Ethernet ports to operate\*

#### **Power Options**

- Power Draw: Typical 10.5W, Max 12.9W
- Typical DC 16.9W, Max DC 21.6W

#### Physical

- WxDxH: 8.15" x 8.15" x 2.17" (208mm x 208mm x 55mm)
- Weight: 2.4 lbs (1.1 Kg)

#### Antennas

• 12x WiFi internal antennas (4x 2.4 GHz antennas and 8x 5 GHz antennas)

#### • 1x BLE internal antenna

#### Mounting

- Desktop
- Wall Mount (included)
- Ceiling Tile flush 15/16" (included)
- Ceiling Tile Recessed 15/16", 3/8", 9/16" sold as an accessory
- Ceiling Tile flush 3/8", 9/16" sold as an accessory
- Suspend Mount sold as an accessory
- Plenum Mount sold as an accessory
- Silhouette and Interlude sold as an accessory
- TPM chip for added security

#### Environmental

- Operating: 0 to +40°C, Storage: -40 to +70°C
- Humidity: 95%

#### **Environmental Compliance**

• UL2043

# **Power and Sensitivity Tables**

## Power 2.4 GHz

Channel	Data Rate	Power (dBm)
11b	1, 2, 5.5, 11 Mbps	21
11g	6 Mbps	20
	36 Mbps	18
	48 Mbps	17
	54 Mbps	16
11n HT20	MCS7, 15, 23	16
	MCS6, 14, 22	17
	MCS5, 13, 21	18
	MCS0-4, 8-12, 16-20	20

### Receive Sensitivity - 2.4 GHz

Channel	Data Rate	Sensitivity
11b	1 Mbps	-100
	11 Mbps	-93
11g	6 Mbps	-95
	36 Mbps	-86
	48 Mbps	-82
	54 Mbps	-80
11n HT20	MCSO, 8, 16	-95
	MCS5, 13, 21	-81
	MCS6, 14, 22	-79
	MCS7, 15, 23	-77

## Power 5 GHz

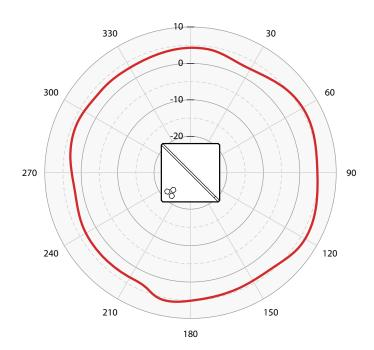
Channel	Data Rate	Power (dBm)
11a	6 Mbps	19
	36 Mbps	18
	48 Mbps	16
	54 Mbps	15
	MCS7, 15, 23	15
11n HT20	MCS6, 14, 22	16
IIN HT20	MCS5, 13, 21	18
	MCS0-4, 8-12, 16-20	19
11n HT40	MCS7, 15, 23	14
	MCS6, 14, 22	16
	MCS5, 13, 21	18
	MCSO-4, 8-12, 16-20	19
11ac VHT	256QAM @ 3/4 Code Rate	12
	256QAM @ 5/6 Code Rate	11

## Receive Sensitivity - 5 GHz

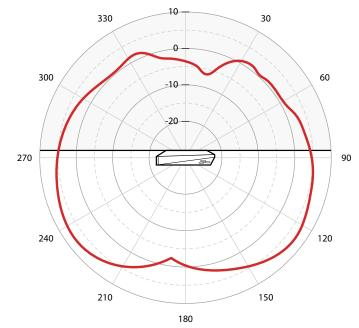
Channel	Data Rate	Sensitivity
11a	6 Mbps	-95
	36 Mbps	-86
lld	48 Mbps	-81
	54 Mbps	-80
	MCS0, 8, 6	-91
11- 11-00	MCS5, 13, 21	-78
11n HT20	MCS6, 14, 22	-76
	MCS7, 15, 23	-74
	MCS0, 8, 16	-88
11n HT40	MCS5,13,21	-75
IIN H140	MCS6, 14, 22	-73
	MCS7, 15, 23	-71
11 11700	Code Rate 3/4	-65
11ac HT20	Code Rate 5/6	-63
11 UT 40	Code Rate 3/4	-62
11ac HT40	Code Rate 5/6	-60
1100 11700	Code Rate 3/4	-59
11ac HT80	Code Rate 5/6	-57

# **Radiation Patterns - Azimuth and Elevation**

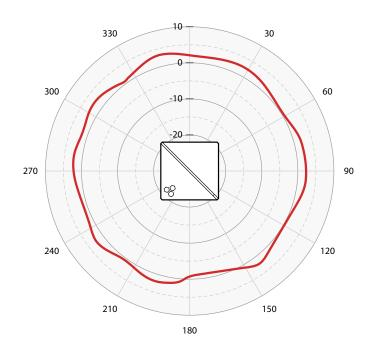
### Azimuth 2.4 GHz



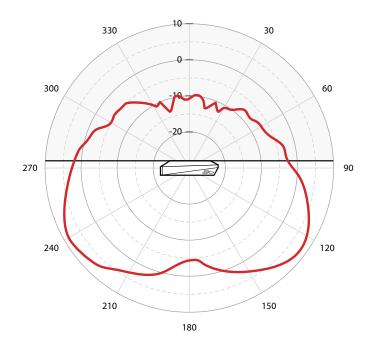
Elevation 2.4 GHz



Azimuth 5 GHz



Elevation 5 GHz



# AP550 - SKUs

SKU	Description
AH-AP-550-AC-XX	AP550 Indoor plenum rated, 2 radio 4x4:4 802.11a/b/g/n/ac Access Point, MU-MIMO, 2 10/100/1000 Ethernet ports, without power supply (Internal Antenna only). Includes HiveManager Connect & HiveCare Community. (Regulatory Domains available: FCC, CE, W (World), CAN (Canada))

# **AP550 - Miscellaneous SKUs**

SKU	Description
AH-ACC-INJ-30W-UK	30W PoE power injector with UK power cord for AP122,AP122X,AP130, AP200 series,AP550,AP630,AP650 and AP650X
AH-ACC-INJ-30W-US	30W PoE power injector with US power cord for AP122,AP122X,AP130, AP200 series,AP550,AP630,AP650 and AP650X
AH-ACC-PLENUM-KIT	AP130,AP230, AP245X, AP250, AP550 Plenum Bracket Kit
AH-ACC-PWR-36W-US	36W power supply for AP550. Includes adapter for US
AH-ACC-PWR-36W-W	36W power supply for AP550. Includes adaptors for UK, EU, AU
AH-ACC-RBR-FT	Rubber feet for AP130/AP200 series/AP550
AH-ACC-SEC-BIT-3PK	AP122,AP122X,AP130,AP230, AP245X, AP250, AP550 security screw bit (3pk)
AH-ACC-SEC-KIT-2	Security bracket, screws and security screw bit for AP500 series
AH-ACC-BKT-916-KIT	AP122, AP122X, AP130, AP200 series/AP500 series 9/16" ceiling mount brackets for recessed and flush ceiling tiles
AH-ACC-BKT-AC-KIT	AP122, AP122X, AP130, AP200 series/AP500 series 15/16" ceiling mount brackets for recessed and non-recessed ceiling tiles
AH-ACC-BKT-AC-WALL	AP122, AP122X, AP130/AP230/AP245X/AP250,AP550 wall mounting and 15/16" ceiling mount bracket
AH-ACC-BKT-SILINT-KT	AP122, AP122X, AP130, AP230/AP245X/AP250 , AP550 Mounting bracket kit for Silhouette and Interlude ceiling types
AH-ACC-BKT-SU-KIT	AP122,AP122X,AP130,AP230,AP245X, AP250, AP550 Suspend Bracket Kit
AH-ACC-BKT-WP-KIT	Wall plate bracket kit for AP122, AP122X, AP130, AP230, AP245X, AP250, AP550 Includes the bracket and security screws
AH-ACC-INJ-30W-AU	30W PoE power injector with Australia/New Zealand power cord for AP122,AP122X,AP130, AP200 series,AP550,AP630,AP650 and AP650X
AH-ACC-INJ-30W-EU	30W PoE power injector with EU power cord for AP122,AP122X,AP130, AP200 series,AP550,AP630,AP650 and AP650X



http://www.extremenetworks.com/contact

©2019 Extreme Networks, Inc. All rights reserved. Extreme Networks and the Extreme Networks logo are trademarks or registered trademarks of Extreme Networks, Inc. in the United States and/or other countries. All other names are the property of their respective owners. For additional information on Extreme Networks Trademarks please see http://www.extremenetworks.com/company/legal/trademarks. Specifications and product availability are subject to change without notice. 26393-1119-22